Who are the Smokers in Missouri?

Beyond prevalence: A Picture is Worth a Thousand Words

Noaman Kayani, PhD

Epidemiology and Public Health Practices, Missouri Department of Health and Senior Services

ACKNOWLEDGEMENTS:



Bureau of Health Promotion Bureau of Health Informatics Office of Community Health Information Centers for Disease Control and Prevention (CDC), Grant for Identification and Elimination of Tobacco-Related Disparities

Who are the Smokers in Missouri?

Traditional Indicator:

Prevalence shows the percentage of a defined group or subgroup that have a certain risk factor or health condition

It has limitations:

This presentation will attempt to discuss these



Who are the Smokers in Missouri?

Data Source:

Behavioral Risk Factor Surveillance System (BRFSS), 1999-2003

Conducted annually by DHSS with the support from CDC. Missouri adults randomly selected/sample of 4,000-5,000. BRFSS data are based on self-reporting through telephone survey



PROCLARITY software was used to query BRFSS data in Multi State Integrated Database maintained by Arkansas Center for Health Improvement (It is very user friendly but does not let us test for significance)

Who are the Smokers in Missouri?

Data Limitations:

Sample size for Missouri for a single year in BRFSS is very small; therefore, we used five-years of combined data

Even after combining five-years of data, we still could not get information on certain races; further data break down remained a problem for certain categories

Seven group race/ethnicity data should be used with caution

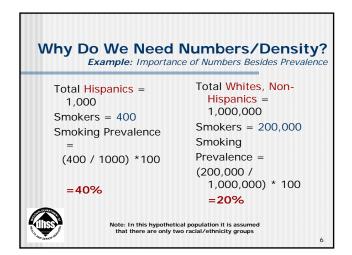


Who are the Smokers in Missouri?

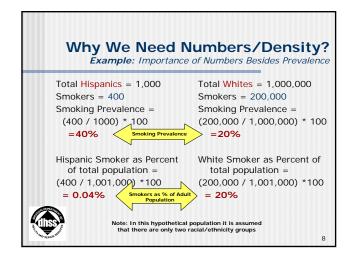
Current Adult Smokers

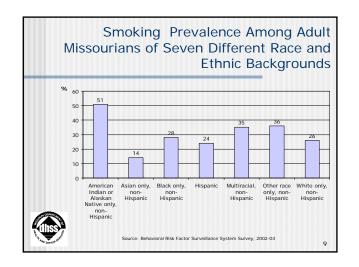
by Race/Ethnicity & by Socio-Economic Characteristics in Missouri (BRFSS 1999-2003)





Why We Need Numbers/Density? Example: Importance of Numbers Besides Prevalence Hispanic Smoker White, Non-Hispanic Smoker as Percent of as Percent of total population= total population= (400 / (200,000 / 1,001,000) 1,001,000) *100 *100 = 20% = 0.04%Note: In this hypothetical population it is assume that there are only two racial/ethnicity groups






Missourians by Racial/Ethnic Composition

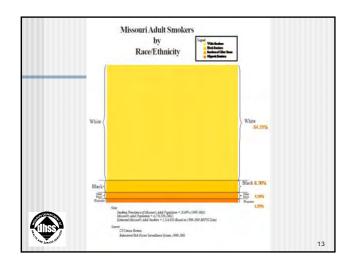
- Racial/Ethnicity Composition (Based on 2000 Census)
 - 85% White, Non-Hispanic
 - 11% Black, Non-Hispanic
 - 2% Hispanic
 - 1% Asians, Non-Hispanic
 - 1% Other

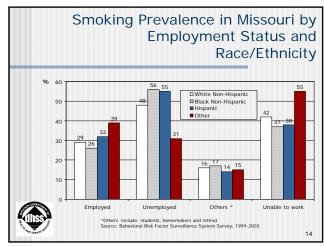


Source: US Census Bureau, 2000



Missouri's Adult Population and Adult Smokers' Composition By Race/Ethnicity				
Race/Ethnicity Category	Adult Population Composition	Adult Smokers' Composition	Smoking Prevalence	Smokers as % of Adult Population
Total	100.00%	100.00%	26.69%	26.69%
White Non-Hispanic	85.93%	84.75%	26%	22.62%
Black Non-Hispanic	8.45%	8.70%	28%	2.32%
Other Races	3.53%	4.36%	33%	1.16%
Hispanics	2.09%	2.20%	28%	0.58%



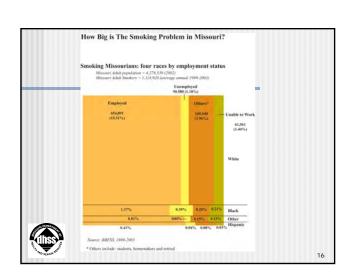


Employment-Related Disparities

Based on Smoking Prevalence

- The highest smoking prevalence was among unemployed Missourians followed by 'Unable to Work'
- Similar pattern was seen across all races with the exception of 'Other Races'
- Smoking prevalence was lowest among retired, students, and home makers





Employment-Related Disparities

Based on Density of Smokers

- Contrary to common belief, a majority of the smokers (69%) were employed, it was true for all races
- Although the smoking prevalence was the highest among the Unemployed and Unable to work; these two were less than 3% of Missouri's adult population
- Blacks had disproportionately higher number of unemployed smokers compared to other racial groups



Gender-Specific Disparities

Based on Smoking Prevalence

- Across 4 races, men smoked more than women
- Highest gender disparity is among Other Races, followed by Hispanic and Blacks



19

Gender-Specific Disparities *Based on Density of Smokers*

21

- Almost twice as many Hispanic men smoked as Hispanic women and the same was true for 'Other Races'.
- Gender disparity was the highest among Hispanics followed by 'Other Races'* and Blacks; and the lowest among Whites.
- * Includes all races except White, Black and Hispanics



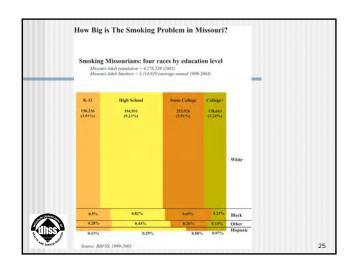
Smoking Prevalence in Missouri by Education Level and Race/Ethnicity 60 48 White Non-Hispanic Hispanic Hispanic Other Less Than High School High School or GED Source: Behavioral Risk Factor Surveillance System Survey, 1999-2003 23

Education-Related Disparities

Based on Smoking Prevalence

- Less educated Missourians had higher smoking prevalence among all races
- College graduates of all races had half the smoking prevalence of Missourians who had less than high school education





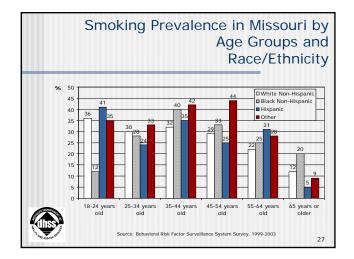
Education-Related Disparities

Based on Density of Smokers

- Relatively more smokers had high school or less education among all races
- Missourians with high school or less education were about 60% of all smokers
- Seventy-two percent of Hispanic smokers had high school or less education



26

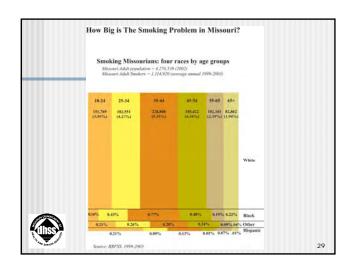


Age-Related Disparities

Based on Smoking Prevalence

- In the age group 18-24, Hispanic adults had the highest prevalence but older Hispanics (65+) had the lowest
- In contrast, young Black adults (18-24) had the lowest smoking prevalence but older Blacks (65+) had the highest





Age-Related Disparities

Based on Density of Smokers

- Highest proportion of Missouri smokers was between the ages of 35 and 44 and the lowest in ages 65 and
- Blacks had the lowest number of smokers in the age group 18-24
- Hispanics had the highest number of smokers in the age group 18-24



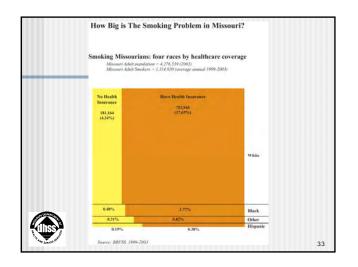
30

Health Care Access-Related Disparities

Based on Smoking Prevalence

- Smoking prevalence among Missourians without health insurance was almost twice as high as among Missourians with health insurance
- This was true for all races



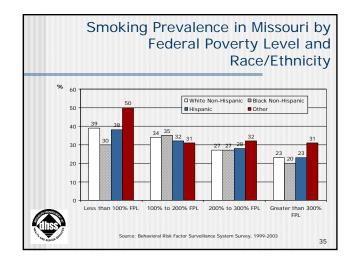


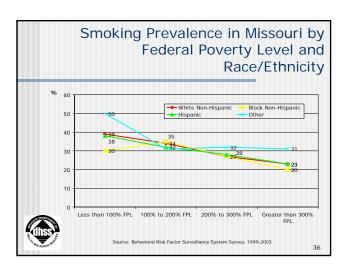
Health Care Access-Related Disparities

Based on Density of Smokers

- Even though the smoking prevalence was much higher among Missourians without health insurance, 80% of the smokers had health insurance
- · Blacks and Whites follow a similar pattern, but among smokers of Hispanic and 'Other Races', about 70% had health insurance





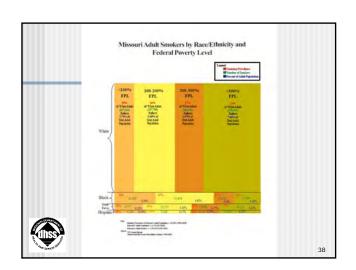


Poverty-Related Disparities

Based on Smoking Prevalence

- Smoking prevalence was higher among the poor (less than 100% FPL); the same pattern was observed across both genders
- At almost all the poverty levels, 'Other Races' had the higher smoking prevalence
- Blacks had the lowest smoking prevalence for incomes greater than 300% of FPL

37



Poverty-Related Disparities

Based on Density of Smokers

- The highest proportion of Missouri's White smokers had incomes greater than 300% of the FPL
- Compared to the other races/ethnicities, about 70% of Black smokers were below 200% of the FPL



What We Know About the Smoking Prevalence in Missouri!

- Smoking Prevalence is Higher Among
 - Male Population
 - Unemployed
 - Uninsured
 - Low Income, <100% of FPL
 - Less than High School Education
 - Relatively Younger Adult Hispanics, 18-24 Years Old
 - American Indian or Alaskan Native



40

Conclusions Prevalence VS Density

- Prevalence is higher Smokers are
 - American Indians or Alaskan Natives
 - Unemployed and Unable to Work
 - Uninsured
 - High School or Less educational attainment had twice the smoking prevalence than College or Higher Education
 - Poor (<100% of FPL) of all
- Predominantly (Density)
 - Whites
 - Employed
 - Insured
 - Sixty percent of all Missourians and 72% of Hispanic with HS or less education smoked
 - Highest proportion at income greater than 300% FPL, Blacks and Hispanics were below 200% FPL

Recommendations/Implication for **Public Health**

- · Prevalence does not provide enough information and the comparison can be misleading for the allocation of resources
- Introduction of the concept of density changes the emphasis and direction for public health policy
- · It helps us clearly identify the disparities and devise such a policy that would help maximize the impact of a prevention program



42

Thank you

Gracias

Noaman Kayani, PhD

Phone: 573-526-1687
email: noaman.kayani@dhss.mo.gov

